





SMART TRACK USER GUIDE

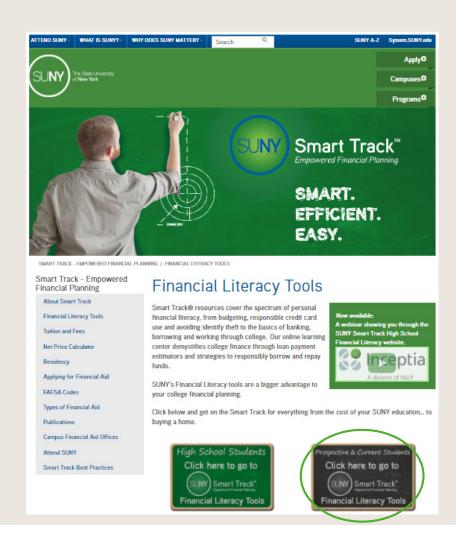


SUNY has teamed up with Inceptia, a private, nonprofit organization, to provide online financial education to help you gain important knowledge about the basics of personal money management. You'll have access to videos, tools, articles, calculators and much more. This quick-start guide will help you set up your account and begin exploring all that Smart TrackSM has to offer.

BEGIN YOUR JOURNEY

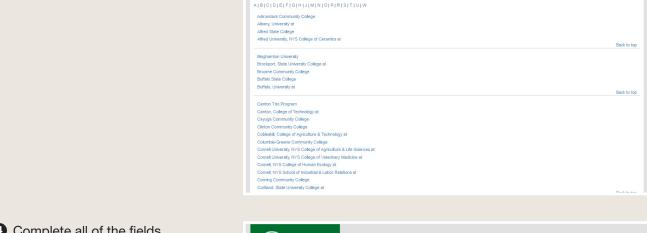
Get started by setting up your account:

- Go to https://www.suny.edu/ smarttrack/literacy/
- Select "Prospective and Current Students" to be taken to the login page.



SMART TRACK USER GUIDE

3 Select your campus name from the campus list. You will then be taken to the account creation page.



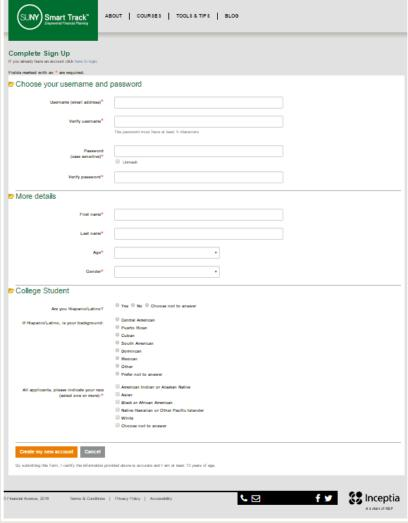
(SUNY) Smart Track*

Complete Campus List

ABOUT | COURSES | TOOLS & TIPS | BLOG

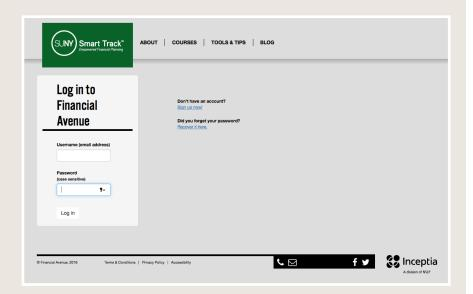
4 Complete all of the fields indicated and click Create my new account.

5 Voila! You are now ready to explore Smart Track. Once you create your account, all you need is your email and password to login again.



SMART TRACK USER GUIDE

6 Once your account is set up, you can use this link to Login. https://fa.financialavenue.org/ suny



Your institution may designate certain courses as those which must be completed. Please check with your administrator to verify program requirements.

QUESTIONS/SUPPORT

Inceptia Customer Service 888.454.4668 customerservice@financialavenue.org

